

TASK 53

New generation solar cooling & heating systems

(PV or solar thermally driven systems)



Task description and Work plan

November 2013

This text has been produced by

Daniel Mugnier (TECSOL, France)

With the support of Jean Christophe Hadorn (Bas Consultants, Switzerland)

Table of Contents

1			
	1961	MASCAL	ntinn
ı	Lasix	descri	DUIDII

- 1.1 Background
- 1.2 Why an IEA project?
- 1.3 Scope of the Task
- 1.4 Objectives
- 1.5 Task Structure
- 1.6 Subtask A: Components, systems and quality
- 1.7 Subtask B: Control, simulation and design
- 1.8 Subtask C: Testing and demonstration projects
- 1.9 Subtask D: Dissemination and market deployment
- 2 Information plan
- 3 Work plan
- 4 Contributors

1 Task description

1.1 Background

The results of past IEA SHC Task 38 Solar Air-Conditioning and Refrigeration and ongoing IEA SHC Task 48 Quality Assurance and support Measures for Solar Cooling systems on the one hand showed the great potential of this technology for building air-conditioning, particularly in sunny regions. On the other hand, it has been shown that further work is necessary in order to achieve economically competitive systems, using either the solar thermal or the solar photovoltaic driving energy. One Task definition workshop has been held with the aim to define the required new activities and to develop a structure for a new Task entitled " PV and solar thermal driven cooling & heating systems ". Stimulated by the rising cooling demand in the World and at the same time a very significant PV modules price decrease, an important interest for new generation solar cooling systems has arisen. At the same time, solar thermal cooling technology still suffers from an important lack of competitiveness due to a very small market size and difficulties to go to massive cost reduction at least in the small system (<50 kW $_{\rm cooling}$) range. Besides, the solar photovoltaic source coupled with compression technology (heat pump) presents a very promising alternative but is still in its technical infancy.

Cooling market

Worldwide trend:

A tremendous increase in the market for air-conditioning can be observed worldwide especially in developing countries. Figure 1 below shows the sales rates of room air-conditioners (RAC units) in different regions of the world (blue mark representing Worldwide sales and green one European ones). The number of sold units increased from about 44 million units worldwide in 2002 to more than 94 million units in 2012 (JARN, 2012). In order to limit the negative impact on the energy consumption and on the electricity network management, new environmentally sound concepts are of particular importance.

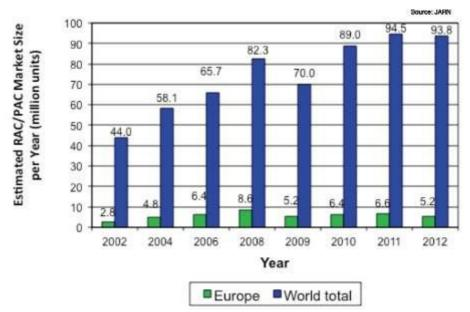


Figure 1: Evolution of air conditioning market worldwide (source: Jakob, 2013)

European trend:

In Europe, Energy consumption for cooling purposes is expected to face an increase of demand within the next 30 years. Climate and comfort requirements make the cooling market grow, and the architecture and technical equipment of larger, commercial buildings require more and more cooling. To reduce the cooling demand would require massive changes in public perception followed by modifications in (commercial) building design. As this seems unlikely for the foreseeable future, addressing the demand for cooling will become more relevant in the coming years. Space cooling is moving quickly from luxury into necessity and represents a fast growing market. This has remained relatively unnoticed by policy planners, partly because cooling needs are traditionally being met by electrical air conditioners, hiding the cooling element within the building's overall electricity consumption.

The rise in cooling demands is attributable to rising ambient temperatures, greater comfort expectations, the perception that cooling contributes to higher productivity, and the increase in internal loads of electronic equipment. A rise of the share of commercial buildings in Europe equipped with cooling to at least 60% is expected by 2020. The maximum potential cooling demand in Europe, if 100% of all useful space were air-conditioned, is estimated to an annual 1400 TWh cooling (RHC Common vision, 2011). Beside, Europe through its European Union has recently sent an important signal to decrease this forecast cooling load development: the new building directive (DIRECTIVE 2010/31/EU). By 2020 all new and refurbished buildings should be near zero energy. So the cooling demand will have to decrease. But this means as well that a massive use of Renewable energy sources will have to be done. Therefore solar cooling will have a chance to develop because of this context (RES HEAT directive, 2010).

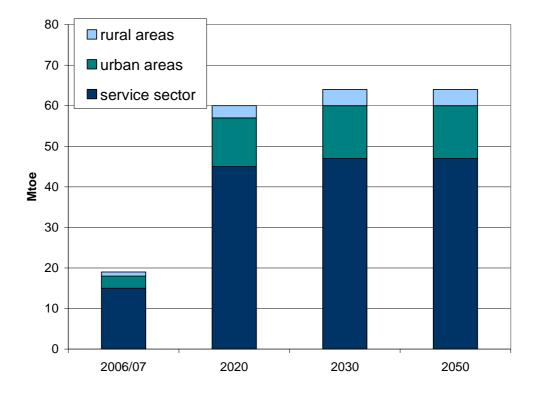


Figure 2: Expected evolution of cooling demand (source: RHC Common vision, 2011)

Because today most cooling is provided by electrically driven devices using electricity from the grid and derivated from nuclear or fossil primary energy, rising electrical power demand has been identified as one key indicator of the increase in cooling demands. Electrical peak loads, traditionally occurring during winters, are now shifting to the summer months and challenging capacity limits and therefore increasing the need of the solar cooling technology even in Europe.

Energy and environment

Although electrically driven chillers have reached a relatively high standard concerning energy consumption they still require a high amount of electricity and - equally importantly - cause significant peak loads in electricity grids. This is becoming a growing problem in regions with cooling dominated climates. In recent years an increasing number of cases occurred in which summer electricity shortages were created due to air-conditioning appliances (eg: 05/07/2010 in Toronto, Ontario). In some regions or municipalities building regulations were set up in order to limit the application of active air conditioning systems, unless they are not operated with renewable energies such as wood/biomass or photovoltaics.

This underlines the necessity of new solutions with low electricity consumption and in particular reduced consumption at electricity peak load conditions. The thermal or PV approach are both reducing dramatically this electricity from the grid.

Another topic related to environmental issues concerns the global warming potential of refrigerants. Refrigerant leakage in air-conditioning appliances— in particular in the automotive sector—led to several legislative initiatives towards limitation or even prohibition of classical fluorized refrigerants. Almost all thermally driven technologies use refrigerants which have no global warming potential. Efforts are made at the same time in the new generation compression chillers, trying to use refrigerant with lower global warming potential.

Solar assisted air-conditioning and refrigeration

It seems logical to apply solar energy for cooling purposes since in many applications, such as air-conditioning, cooling loads and solar gains are more or less in phase on a daily base. The same holds not necessarily for refrigeration application e.g. in the food processing sector. However, also in these sectors a coincidence between solar gains and load occurs at least on a seasonal level. In general, solar assisted cooling can mean to produce electricity from solar radiation by photovoltaics and to drive electrically driven cooling systems or to produce heat from solar radiation by solar thermal collector systems and to employ it in thermally driven cooling processes. Thermally driven technology is of particular interest in case of applications where both cooling and heating are needed. In such cases, a solar thermal collector can be used all year around, for heating in winter and cooling in summer. At the same time, using performing inverter based performing heat pumps, photovoltaic energy can be used all year long for thermal purposes: heating in winter and cooling in summer.

History

Solar thermally/Photovoltaic Driven Heating and Cooling systems are belonging to the IEA SHC Strategic Plan Key Technologies because they have the potential to cover much of the rising demand for air-conditioning by solar energy.

The concluded IEA-SHC Tasks related to Solar Air conditioning (Task 25 and Task 38) have permitted to make a considerable collaborative international work to develop this technology from pure R&D to first market introduction. A recent survey made on the basis of results of the IEA Task 38 and Task 48 work has shown the estimated number of installation worldwide was nearly of 600 systems in 2010 and nearly 1000 systems in 2012 (Figure 3)

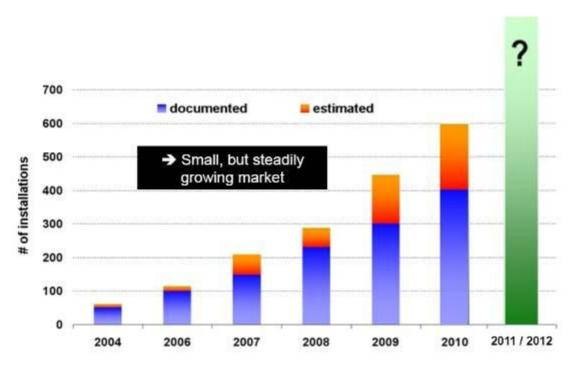


Figure 3: Estimation of number of solar cooling installations worldwide

Thanks to the IEA SHC Task 25 (from 1999 to 2004) was possible the creation of an outlook of the technology and initiate industrial and mature developments on solar thermal cooling.

With IEA SHC Task 38 (2006-2010), a creation of tools and methods has been managed to help the market introduction of the emerging technology and analyse the efficiency and reliability of the new generation of solar cooling systems available for demonstration and pilot installations as well as first commercial market deployment on solar thermal cooling.

With the ongoing IEA SHC Task 48 (2011-2015) on Quality Assurance and Support Measures for Solar Cooling, the objective is to find solutions to make the solar thermally driven heating and cooling systems at the same time efficient and reliable.

In 2013, Solar Air-Conditioning is more than ever representing a huge potential of development for solar energy (within 2030 the expected growth of energy demand in buildings especially in developed countries is far bigger on the cooling side than on the heating side) but this promising technology is facing one main issue: a general lack of economic competitiveness – as it is still the case for many renewable energies unless incentives are in place.

Solar thermal cooling has difficulty to emerge as a economically competitive solution for the main following reasons:

- Technical: Limit on adaptability of the solar thermal cooling technology to a large spectrum of applications due to the presence of important hydraulics (several loops), complexity on the management between solar resource, cooling and heating loads and overheating risk management between the 2 seasons (thermal balance of the targeted building). Last but not least, sorption technology generally uses and needs cooling towers consuming water, chemical treatments and facing legionella development risks.
- Economical: the investment cost for solar thermal cooling technology is still significantly high (3 to 5 times more than an equivalent reversible heat pump), especially for small systems.

 Therefore, this technology still needs intensive R&D for quality improvement and best solution selec-

Therefore, this technology still needs intensive R&D for quality improvement and best solution selection

However, for large systems beyond 100 kW_{cooling}, (which means nearly more than 300 m² solar thermal collectors) solar thermal cooling has very interesting perspectives because:

- A real capacity for economy of scale leading to solar cooling existing installations with investment cost of less than $2000 \notin kW_{cooling}$
- Specialised engineering and control. Thanks to the size of the systems, a specific custom made and adapted-to-the-building control can be set up, optimising the system integration and performances
- Energy sales. For the large systems beyond $MW_{cooling}$, first experiences out of Europe (Singapore and USA) exist with solar thermal cooling and heating systems in ESCO configurations permitting to work on an energy sales business model. This innovating model has the very important interest for solar cooling to overcome the investment barrier for the building owner.

From all of these considerations, there is therefore a strong need to stimulate the solar cooling sector for small and medium power size by initiating a new task on new generation PV and solar thermal driven cooling and heating systems: PV and solar thermal approaches are included in the scope.

The proposed Task addresses these main goals:

- (1) to analyze the interest of **new generation** (PV or solar thermally driven) solar cooling & heating concepts systems for buildings in all climates and select best solutions which lead to highly reliable, durable, efficient and robust solar cooling and heating (ambient + DHW) systems
- (2) to contribute to market entry of the new generation PV or solar thermally driven cooling technology and identify most promising market areas in terms of cost competitiveness and value of electricity.

This new Task is deeply aimed as well to enlarge the actual European centred view and work to countries out of Europe (most of them are member of IEA SHC) such as China, India, Singapore, USA, Israel, South Africa and Australia. In these countries Solar Thermal and Solar PV technologies are really dynamic and represent a much bigger market potential for cooling (because of the climates, the energy structure, peak demand, etc.). Actions to stimulate participation to these countries will be implemented. It is to note as well that in the quoted above countries, solar thermal and solar PV technology companies will identify a far bigger market share to apply there products.

1.2 Why an IEA project?

The International Energy Agency offers an ideal platform for international collaborative R&D work. Several added values can be identified in a collaborative, international project compared to national activities. Participating countries take profit from the specific know-how of each of the other participants (such as study of the international state-of-the-art has to be done only once). Tools such as design or simulation programs may be similar for application in different regions. An international project may be capable to bring together technology suppliers from different countries with new markets.

Overall, the net profit for every participating country seems to be significantly higher compared to national activities with a similar level of effort.

1.3 Scope of the task

The scope of the Task are the technologies for production of cold/hot water or conditioned air by means of solar heat or solar electricity, i.e., the subject which is covered by the Task starts with the solar radiation reaching the collector or the PV modules and ends with the chilled/hot water and/or conditioned air transferred to the application. However, although the distribution system, the building and the interaction of both with the technical equipment are not the main topic of the Task this interaction will be considered where necessary.

The main objective of this Task is to assist a strong and sustainable market development of solar PV or new innovative thermal cooling systems. It is focusing on solar driven systems for both cooling (ambient and food conservation) and heating (ambient and domestic hot water).

Technologies

In principle, solar assisted cooling systems may be operated by (1) solar thermal collectors connected to thermally driven cooling devices, (2) solar-to-electric converters (photovoltaics) combined with compression chillers or by (3) solar to mechanical energy converters (e.g. solar collector driven Rankine machines) combined with compression chillers.

The two first categories of systems seem to be closest to mass market application, although in particular in the case of small to medium units, PV driven compression chillers are the most promising and close to market solar solution today.

Even if, in areas with existing electricity grids, the question of PV driven cooling and heating seems to be reduced to the question of grid connected PV for reduction of peak loads, which result from air conditioning, the reality is not simple. Increase of self-consumption of solar PV in these countries leads to an important question of the coupling between PV and heat pumps as well as energy storage. PV driven solar cooling systems will be therefore specifically studied in this task.

The scope of the technologies in this Task is:

- * Photovoltaïc + air conditioning system. By air conditioning, it means compression air conditioning and heat pumps (if heating as well) but as well in a larger extend, food conservation
- * Solar thermally driven innovative and compact cooling+heating systems.

Applications

The main application covered by the project is cooling of buildings. Until recently, it seemed that solar assisted cooling had best chances for market deployment in cases of large buildings with central air conditioning systems, because of the unique development of solar thermal cooling solutions. But, with the huge market increase for cooling equipment in the small residential and small commercial sector and the tremendous PV panels cost decrease, the situation has changed.

Here reliable and cost effective solutions are necessary in which the solar collection provides heat and/or electricity over the whole year, i.e. for heating in winter, for cooling in summer and for production of domestic hot water through the entire year.

So called pre-engineered systems are seen as a solution for this application range. Therefore this Task also focuses on packaged solutions which will be pre-engineered systems with small capacities for the following building types: single family houses, small multi-family buildings, offices, shops, commercial centres, factories, hotels

All of these buildings can be **grid connected or off grid** in case of PV cooling and heating.

The studied cooling and heating power range will be from $1~kW_{cooling/heating}$ to several tens of $kW_{cooling/heating}$.

As for the association between photovoltaic and reversible heat pumps or air conditioners can be made indirectly with the presence of an electric grid, the main scope of the present Task will be **the direct coupling between solar and cold production machine.** However, special configurations and control strategies will be considered for certain countries, in Central Europe especially, to allow a maximised use of PV power direct for heating/cooling even without direct coupling.

1.4 Objectives

The proposed project is intended therefore to create a logical follow up of the IEA SHC work already carried out by trying to find solutions to make the solar driven heating and cooling systems at the same time cost competitive. This major target should be reached thanks to five levels of activities:

- 1) Investigation on new small to medium size PV & solar thermal driven cooling and heating systems and develop best suited cooling & heating systems technology focusing on reliability, adaptability and quality
- 2) Proof of cost effectiveness of the above mentioned solar cooling & heating systems
- 3) Investigation on life cycle performances on energy & environmental terms (LCA) of different options
- 4) Assistance for market deployment of new solar cooling & heating systems for buildings worldwide
- 5) Increase of energy supply safety and influence the virtuous demand side management behaviours

1.5 Task Structure

The work in this Task is organised in four Subtasks:

Subtask A: Components, Systems & Quality

Subtask B: Control, Simulation & Design

Subtask C: Testing and demonstration projects

Subtask D: Dissemination & market deployment

Each Subtask consists of several work packages with specific focus and results. The Subtasks are described in more detail in the subsequent sections.

Subtask A

Components, Systems & Quality

Subtask B Control, Simulation & Design

Subtask C

Testing and demonstration projects

Subtask D

Dissemination & market deployment

1.6 Subtask A: Components, Systems & Quality

The general objectives of this subtask are:

- * to better know and characterize the most important components of the new solar cooling & heating systems, considering existing solar thermal cooling systems as a reference
- * to identify ongoing and future related standards and testing methods
- * to identify where new solar cooling & heating systems are suitable
- * to develop tools and deliverables permitting to show the level of quality of both the most critical components and systems.

The specific objectives of this subtask are:

- * to know the commercially available equipment on the AC side compatible with PV electricity supply as well as solar thermal cooling equipment
- * to know the R&D entities working at the moment on the topic and what are the ongoing outputs, especially the key points in the interface AC unit / PV modules and system /grid
- * to define the different possibilities on the storage side for new solar cooling & heating
- * to easily classify the ST/PV cooling products/application (schematic square view method) so as to prepare a certification process
- * to define procedures for measuring the performance of the PV cooling & heating systems and prepare the conditions for a quality label
- * to estimate the value of electricity and LCA of the main components and systems

The subtask is structured in the following sections:

A1: Reference system (for heating/cooling)

In this work, the characterization of the reference system will carried out so as to prepare the economical comparison with the developed solar cooling/heating systems. The reference system will be depending on the countries and even potentially on the geographical area to be studied. In addition, this system will depend on the range of energy use: cooling, ambient heating, domestic hot water.

Therefore a set of reference systems will be selected and described on their technical performance level and their global cost (investment, operation and maintenance cost).

This database will permit furthermore in the Subtask to make a comparison with new generation solar cooling and heating systems

A2: New system configurations for cooling (AC, food conservation) and heating (DHW, ambient)

This activity will be dedicated at building the state of the art of the new system configurations for cooling and heating. This activity will be achieved realised in the early beginning part of the Task according to existing market available solutions. A second step of this activity will be to update this state of the art with progress occurring in the field thanks to R&D.

A3: Storage (electrical and thermal) concepts and management

This activity will focus on the analysis of storage solutions adequate for solar cooling and heating solutions on the market. Beyond the material itself, a particular focus will be made on the different

possibilities to manage the storing/destoring sequences. Not only thermal sensible and latent storage tanks will be studied but as well electrical storage, building mass storage and potentially chilled water loop/district network storage.

A4: Systems integration into buildings, microgrid and central Grid (existing control)

The activity will study in a conceptual approach called "square view" develop among IEA SHC task 44 consisting on simply presenting the different configurations of integration of solar cooling and heating systems among buildings, microgrids and the central grid. One criteria of limitation of the possibilities of configuration will be to consider systems available on the market to close to be commercialised.

A5: LCA and techno-eco comparison between reference and new systems

This activity will focus on the comparison between all the studied systems among this Subtask A and the reference systems when accurate (same location and same boundary conditions). The comparison will be both on a Life Cycle Analysis and on a techno-economical basis. So as to properly compare solutions, adequate key performance indicators will be investigated and selected from literature and practical experience from Task experts as well as industry players. Some recommendations will be developed to go for characterization test method (permitting to lead to a quality labeling scheme for new generation solar cooling systems) as well as standards

Effort

Estimated effort is 6 to 12 person-months per Participant (country) and 12 person-months for the Subtask Leader for the specific work for Subtask Leadership for the whole duration of the Task.

Deliverables

- D-A1: Definition of the existing cooling reference systems (A1)
- D-A2-1: State of the art of new generation commercially available products including costs, efficiency criteria ranking and performance characterization (A2)
- D-A2-2: Technical report on recent R&D work on the topic (A2)
- D-A3: Technical report on best practices for energy storage including both efficiency and adaptability in solar cooling systems (including KPI's) (A3)
- D-A4-1: Report on a new and universal classification method "new generation solar cooling square view" for generic systems (A4)
- D-A4-2: State of the art on the management of the interface solar cooling (eg. AC unit / PV modules) and distribution system /grid (A4)
- D-A5-1: Techno-economic analysis report on comparison between thermal and PV existing solar cooling systems including as well LCA approach and Eco label sensibility (A5)
- D-A5-2: Draft document defining the Key Performance Indicators (KPI) of the market available systems and possible characterization test method (permitting to lead to a quality labeling scheme for new generation solar cooling systems) as well as standards (A5)

1.7 Subtask B: Control, Simulation & Design

<u>General objective</u>: to investigate the different control possibilities for the new generation solar cooling & heating systems for buildings so as to select the best strategies for given climates and countries and then develop modelling tools to predict performances and size/design systems. Besides, to manage a smart interaction with electric grid

Specific objectives:

- * to analyze and select optimized control strategies to manage the interaction between solar and cooling machine (PV and heat pump unit especially)
- * to provide modelling tools for complete generic systems
- * to report sensitivity analysis on most of the selected systems
- * to compare the performances at system level of all innovative systems
- * to size the systems
- * to investigate demand/response strategies to optimise the interaction with smart grids and work on forecasting tools dedicated to this purpose

The subtask is structured as follows:

B1: Reference conditions (economical, climatic, reference building with thermal and electrical load, etc..)

This activity will be developed in close cooperation with A1 and is aimed at understanding the reference boundary conditions for simulating a new generation solar cooling and heating system. These conditions are related to the climate, the building load especially, thermal and electrical. From the most promising identified markets, some set of duo climate/application will be selected and developed to produce data files. Among specific buildings to be selected, single house residential as well as multifamily and office and commercial building will be used. Air conditioning, heating, DHW and electrical appliances loads will be considered and potentially food conservation cooling loads for commercial buildings

B2: Grid access conditions and building load management analysis

This activity will focus on the conditions and impact of the new generation solar cooling and heating systems on the grid. This effect will be expressed through some values which will be inserted on the economical balance of the solar system (reduction of the grid stress factor for example, variable energy cost depending on the peak load situation). For example, could be modeled the impact on the grid for certain countries of a large amount of new generation solar cooling systems.

B3: Models of components (identification/validation) and system simulation

The present activity is dedicated to identify, test and validate component models which are part of the systems covered by the Task. Beyond components, several modeling tool will be investigated to see which of them are able to go for full system modeling. The output will be the presentation of a set of tools showing their ability to model some configurations and then the presentation of the level of accuracy and user friendliness.

B4: Control strategy analysis and optimization for ST and PV

Thanks to the cumulated work achieved from B1 to B3, full systems will be modeled with adequate boundary conditions and accurate models, permitting to proceed to detailed parametric and sensitive analysis on the best control strategies to adopt to optimize given performance criteria.

B5: System inter-comparison (cost/performance/reliability) between systems and with conventional, solar thermal, gas, etc...

This activity will be in charge from the existing design tool developed for IEA SHC Task 48 to adapt it for new generation solar cooling and heating systems peculiarities. Then, of course, this tool will have its validity checked in comparison with models developed in B4. The tool will be extended from the existing one by adding a country more important energy and grid access cost sensitivity. Beside the development of the tool, an extra work consisting on giving rules of dimensioning will be built. This report could be written and presented showing results though the format and the interface of the design tool, thus for a better educative purpose.

Effort

Estimated effort is 9 to 24 person-months per Participant (country) and 15 person-months for the Subtask Leader for the specific work for Subtask Leadership for the whole duration of the Task.

Deliverables

- * D-B1: Technical report presenting the reference conditions for modelling (reference load profile and comfort conditions in case of living / office room AC/cooling)
- * D-B2: Overview on peak demand & demand side management possibilities
- * D-B3: Technical report on components & system model validation
- * D-B4: Technical report on optimised control strategies for solar cooling & heating systems
- * D-B5-1: Technical report on system dimensioning
- * D-B5-2: Design tool including a country- and climate-sensitive economical analysis

1.8 Subtask C: Testing and demonstration projects

<u>General objective</u>: to stimulate, monitor and analyse performances of field test systems and demonstration projects for new generation solar cooling & heating systems

Specific objectives:

- * to create a monitoring procedure for field tests or demo projects
- * to select identified projects and organise a complete field test monitoring campaign for it
- * to analyse potential technical issues on the monitored systems
- * to report on the measured performances of the systems
- * to validate and initiate standardised testing methods

The subtask is structured as follows:

C1: Monitoring procedure and monitoring system selection criteria

This task is dedicated to prepare the testing and the monitoring methodology to measure the performances of the selected demo projects. The idea is to consider the measurement points for selected demos projects. These points and the way to collect the measurement data will developed in partnership with activities A5 and A2. A valorization of past and ongoing results from IEA SHC Task 38, 44 and 48 will be done on how to properly monitor these new generation solar cooling and heating systems. An uncertainty analysis will be added to the method.

C2: System description for field test and demo projects

This activity is dealing with selection and description of field test and demo projects. The number of selected projects will be at least of 3, permitting to fully monitor the performances of the systems, according the procedure developed in activity C1.

C3: Monitoring data analysis on technical issues & on performances

This activity is aimed at recording and analyzing the monitoring data from the monitored projects selected in activity C2. The analysis methodology will be based on the work done in Task 38 but of course, adapted with features imposed by the new generation solar cooling and heating systems. The activity will include in addition to performance measurement and analysis an important side of analyzing technical issues and events occurring during the monitoring period.

C4: Best practices / feedback (planning+ commissioning + operation/measurements, user and grid utility...)

This activity is dealing with making a synthesis of the practical work of this subtask by producing a Best Practice document. This document will present the selected field test projects from the planning phase until the monitoring period, describing the different steps (planning, commissioning, etc..) as well as the consequence of the system management towards users and grid utilities. This technical descriptive document will be the basis of the part of the Handbook for New generation solar cooling and heating systems dedicated to best practices. An important contribution of planners will be valorized (flow chart for set in operation) as well as a best practice user will be built.

C5: Testing method initiation for standards

Linked with activity A5, this activity will consider the proposals on how to initiate a standardized testing method for new generation solar cooling and heating systems. A similar approach being for the moment engaged for both Task 48 and 44, this activity will make first an analysis of the results produced by the 2 other Tasks on this topic so as to see how to select among existing proposals or properly develop a way of testing performances. This activity will be linked as well with IEA PVPS Tasks dealing with testing standards for PV systems.

Effort

Estimated effort is 3 to 12 person-months per Participant (country) and 12 person-months for the Subtask Leader for the specific work for Subtask Leadership for the whole duration of the Task.

Deliverables

- * D-C1: Monitoring procedure for field test & demo systems (depending on size and application)
- * D-C2: Catalogue of selected systems (with full description)
- * D-C3: Technical report on monitoring data analysis (technical issues + performances)
- * D-C4: Technical content (best practices) for a part of the Handbook on efficient new generation cooling and heating systems
- * D-C5: Technical report presenting a draft testing method for a quality standard on new generation cooling & heating systems

1.9 Subtask D: Dissemination and market deployment

General objectives:

- * implementation of targeted promotion activities based on the collective work results;
- * production of dissemination material for external communication; the implementation of knowledge transfer measures towards the technical stakeholders;
- * development of instruments and their provision for policy makers and the creation and promotion of certification and standardisation schemes.

Specific objectives:

- * to disseminate the Task results on national and international level
- * to provide efficient communication tools such as brochures and guidelines
- * to collect and structure evidence for policy actions
- * to create guidelines for road mapping new generation solar cooling & heating

The subtask is structured as follows:

D1 Website dedicated to the Task

A website included into the IEA SHC portal will be established. This website will profit from a lot of mirror sites present among the participants of this Task, benefitting from their popularity to increase the number of vizualised pages.

This website will firstly present the Task results but it should welcome as soon as possible the presentation of first results of the Task.

D2 Handbook and simplified brochure

This activity is aimed at producing a Handbook on New generation solar cooling and heating systems. This book will present the results of the full Task through the 3 subtasks: state of the art of the technology, results of the modelling and optimisation work achieved in Subtask B and then as a third chapter the best practices results obtained in Subtask C. The book will be part of the SHC publications and will be written not only by putting together the activity reports. An important work of arrangement and didactic approach will be done so as to make this publication a reference book on the topic of New Generation solar cooling and heating systems.

Beside the handbook, a synthetic brochure will be produced so as to present the main results of the Task. This brochure will have maximum 4 to 6 pages. This brochure will be edited jointly by the Subtask Leader (Greenchiller) and IEA SHC program.

D3 Newsletters, workshops and conferences

The task participants will organise one half a day workshop dedicated to the industrial players involved in the sector (solar thermal manufacturers and installers, thermally driven cooling industry, planners). This will happen preferably once a year and before fixed experts meeting to as to test and make a feedback on the last developments achieved inside the Task. Thanks to this yearly event, a full retrofit process will be achieved and this will permit to make participate industry interested bodies without implicating them directly and deeply inside the Task R&D work. Short report will have to be done for each event.

For further dissemination of the achieved results of the R&D activities an annual electronic newsletter for the industrial players will be published.

D4 Road mapping and lobbying actions

As a result of this work package and a summary of the whole Task activities, a list of recommendations for policy options to develop the industry will be published. This list will be structured so as to become guidelines for roadmaps on new generation solar cooling and heating systems.

So as to organise it as well as possible, the achieved work on the topic of solar cooling road mapping from Task 48 will be used and extended to the new generation solar cooling and heating systems. Beside, a review of the impact of existing incentive schemes will be carried out.

The guidelines will include proposal for policy measures and how to make their promotion towards the local and national policy makers. This activity will be aimed at organising evidence for policy / lobbying actions to promote new generation solar cooling and heating systems: preparation of specific documents, networking, preparation of press release, creation of articles relating the Task activity.

Effort

Estimated effort is 6 to 18 person-months per Participant (country) and 12 person-months for the Subtask Leader for the specific work for Subtask Leadership for the whole duration of the Task.

Deliverables

- D-D1: Website dedicated to the Task
- D-D2.1 : Handbook for new generation solar cooling and heating systems
- D-D2.2 : Simplified short brochure
- D-D3: Guidelines for Roadmaps on new generation solar cooling & heating
- D-D4: Outreach report
 - Customer and policy maker workshops
 - Organising industry workshops
 - Publishing an annual e-newsletter for the industry
 - Report on lobbying actions describing all the actions and their impacts

2 Information plan

The following documentation or information measures are planned during the course of the Task (corresponding Subtask in brackets):

- State of the art of new generation commercially available products (A)
- Techno-economic analysis report on comparison between thermal and PV existing solar cooling systems including as well LCA approach and Ecolabel sensibility (A),
- Technical report on optimised control strategies for solar cooling & heating systems (B)
- Design tool including a country- and climate-sensitive economic analysis (B),
- Technical report on monitoring data analysis (technical issues + performances) (C)
- Technical report presenting a draft testing method for a quality standard on new generation cooling & heating systems (C)
- Website dedicated to the Task (D)
- Industry workshops addressing target groups (related to Experts meetings) (D),
- Handbook for new generation solar cooling and heating systems (D)
- Simplified short brochure (D) jointly edited by the Subtask Leader and IEA SHC program
- Guidelines for Roadmaps on New generation Solar Cooling and Heating systems(D)

Work plan and milestones

The work plan for the whole task is shown in the following Gantt chart.

Duration : 40 months Planning - GANTT diagram	2nd Task definition meeting (Paris)		1.	Mick off meeting																			
		013		200 O	20)14	102 10	V2 02	70 70 X		2015	600 000	767 14				201	16	0.0	1 122		201	17
	M9 M10	M11.M12	2 M1 M2		M5 M6	The second second second	M10 M1				5 M6 M7 M8 M9 M10 M11 M12 5 16 17 18 19 20 21 22												
Management (meetings)		>			J 7	3 0 7	\	10	(> 1	10 1/	0	20 21	22 23	(>	20 2	5 50 5	\Q	55 54	33	\ \ \ \	> 55
Subtask A: Components, Systems & Quality																							
.1 Reference system (for heating/cooling)			-				(\Diamond										1			
.2 New Generation System configurations										♦						♦							
.3 Storage concepts and management							\langle			>													
.4 System integration into buildings and grids										♦♦						>>							
.5 LCA and technico-eco comparison reference/new systems										\Diamond						\Leftrightarrow							
Subtask B: Control, Simulation & Design																							
1 Reference conditions							\langle						>										
2 Grid access conditions and building load management analysis							(
3 Model of components and system validation																							
.4 Control strategy analysis & optimisation												(>										
.5 System inter-comparison																			***				
Subtask C: Testing and demonstration projects																							
.1 Monitoring procedure and monitoring system selection criteria							♦			>													
.3 System description for field test and demo project							♦																
4 Monitoring data analysis on technical issues & on performances													>						•				
5 Best practices / feedback																			\Q				
6 Testing method initiation for standards																			\Q				
Subtask D: Dissemination and market deployment																							
1 Website dedicated to the Task							>					4)						•				
2 Handbook and simplied brochure												•)						>				
3 Newsletters, workshops and conferences										V						♦							
.4 Roadmapping and lobbying actions								â															

Légende :
Deliverable

Semi annual Expert meetings

♦Milestones

Working Package Structure

Subtask A: Components, Systems & Quality

A1: Reference systems

A2: New system configurations for cooling and heating

A3: Storage concepts and management

A4: Systems integration into buildings, microgrid and central Grid

A5: LCA and techno-eco comparison between reference and new systems

Subtask B: Control, Simulation & Design

B1: Reference conditions

B2: Grid access conditions and building load management analysis

B3: Models of subcomponents and system simulation

B4: Control strategy analysis and optimization for ST and PV

B5: System inter-comparison

Subtask C: Testing and demonstration projects

C1: Monitoring procedure and monitoring system selection criteria

C2: System description for field test and demo project

C3: Monitoring data analysis on technical issues & on performances

C4: Best practices / feedback

C5: Testing method initiation for standards

Subtask D: Dissemination and market deployment

D1: Website dedicated to the Task

D2: Handbook and simplified brochure

D3: Newsletters, workshops and conferences

D4: Road mapping and lobbying actions

Milestone Table

The following tables contain the major milestones of each Subtask

Subtask A: Components, Systems & Quality							
No	Description	Completed by month					
M-A1.1	Draft definition of the existing cooling reference systems	8					
M-A1.2	Definition of the existing cooling reference systems	14					
M-A2.1-	Draft state of the art of new generation commercially available products including costs, efficiency criteria ranking and performance	8					
1	characterization						
M-A2.1- 2	State of the art of new generation commercially available products	14					
M-A2.2- 1	Draft technical report on recent R&D work on the topic	26					
M-A2.2- 2	Technical report on recent R&D work on the topic	40					
M-A3.1	Draft technical report on best practices for energy storage including both efficiency and adaptability in solar cooling systems (including KPI's)	8					
M-A3.2	Technical report on best practices for energy storage including both efficiency and adaptability in solar cooling systems (including KPI's)	14					
M-A4.1-	Draft report on a new and universal classification method "new gen-	14					
1	eration solar cooling square view" for generic systems						
M-A4.1- 2	Report on a new and universal classification method "new generation solar cooling square view" for generic systems	26					
M-A4.2-	Draft state of the art on the management of the interface solar cooling (eg. AC unit / PV modules) and distribution system /grid	14					
M-A4.2- 2	State of the art on the management of the interface solar cooling (eg. AC unit / PV modules) and distribution system /grid	26					
M-A5.1- 1	Draft techno-economic analysis report on comparison between thermal and PV existing solar cooling systems including as well LCA approach and Eco label sensibility	14					
M-A5.1- 2	Techno-economic analysis report on comparison between thermal and PV existing solar cooling systems including as well LCA approach and Eco label sensibility	26					
M-A5.2-	Summary of the document defining the Key Performance Indicators (KPI) of the market available systems and possible characterization test method as well as standards	26					
M-A5.2- 2	Draft document defining the Key Performance Indicators (KPI) of the market available systems and possible characterization test meth- od as well as standards	40					

Subtask l	Subtask B: Control, Simulation & Design							
No	Description	Completed by month						
M-B1.1	Template for Definition of reference conditions	8						
M-B1.2	Definition of reference conditions	20						
M-B2.1	Template for overview on peak demand & demand side management possibilities	8						
M-B2.2	Overview on peak demand & demand side management possibilities	26						
11701								
M-B3.1	Draft Technical report on components & system model validation	14						
M-B3.2	Technical report on components & system model validation	26						
M-B4.1	Template for technical report on optimised control strategies for solar cooling & heating systems	20						
M-B4.2	Draft Technical report on optimised control strategies for solar cooling & heating systems	32						
M-B4.3	Technical report on optimised control strategies for solar cooling & heating systems	40						
M-B5.1-		32						
1	Draft Technical report on system dimensioning							
M-B5.1-		40						
2	Technical report on system dimensioning							
M-B5.2-	Specifications for Design tool including a country- and climate- sensitive economic analysis	32						
M-B5.2- 2	Design tool including a country- and climate-sensitive economic analysis	40						

Subtask (Subtask C: Testing and demonstration projects							
No	Description	Completed by month						
M-C1.1	Draft Monitoring procedure for field test & demo systems (depending on size and application)	8						
M-C1.2	Monitoring procedure for field test & demo systems (depending on size and application)	14						
M-C2.1	Template for Catalogue of test/demo systems (with full description)	8						
M-C2.2	Catalogue of test/demo systems (with full description)	26						
M-C3.1	Draft1 Technical report on monitoring data analysis (technical issues + performances)	20						
M-C3.2	Draft2 Technical report on monitoring data analysis (technical issues + performances)	32						
M-C3.3	Technical report on monitoring data analysis (technical issues + performances)	40						
M-C4.1	Draft Technical content (best practices) for a part of the Handbook on efficient new generation cooling and heating systems	32						
M-C4.2	Technical content (best practices) for a part of the Handbook on efficient new generation cooling and heating systems	40						
M-C5.1	Draft technical report presenting a draft testing method for a quality standard on new generation cooling & heating systems	32						
M-C5.2	Technical report presenting a draft testing method for a quality standard on new generation cooling & heating systems	40						

Subtask D: Dissemination and market deployment							
No	Description						
		month					
M-D1.1	Draft website	8, 20, 32					
M-D1.2	Final Website	40					
M-D2.1-1	Table of content of Handbook for new generation solar cooling	20					
	and heating systems						
M-D2.1-2	Draft of Handbook for new generation solar cooling and heating	32					
	systems						
M-D2.1-3	Handbook for new generation solar cooling and heating systems	40					
M-D2.2-1	Draft simplified short brochure	32					
M-D2.2-2	Delivery Report – Simplified short brochure	40					
M-D4.1	Template for Guidelines for Roadmaps on new generation solar	32					
	cooling & heating						
M-D4.2	Guidelines for Roadmaps on new generation solar cooling &	40					
	heating						
M-D5.1	Organising national industry workshops, annual newsletters	14,26,40					
M-D5.2	Delivery Report – Outreach report on lobbying actions describing	40					
	all the actions and their impacts						

4 Contributors/participants

ributors/partic	<u> </u>					
Country	Organization					
Algeria	CDER					
	UDES					
	GES Consulting					
Australia	Commonwealth Scientific and Industrial Research					
	Organisation (CSIRO)					
Austria	Austrian Institute of Technology					
	AEE INTEC, AEE - Institute for Sustainable Tech-					
	University of Innsbruck					
France	TECSOL S.A					
	ESIEE Paris					
	CNAM					
	ATISYS Concept					
	Ecole des Mines de Paris					
	2IDEA					
	Cythelia					
	Université de Rennes 1					
	CLIPSOL					
	EDF R&D					
	NKE					
Germany	Green Chiller					
-	ITW					
	Viessmann					
	Fraunhofer Umsicht					
	ILK Dresden					
	Belectric Solarkraftwerke GmbH					
	ZAFH.NET					
	Fraunhofer ISE					
	SMA					
	ZAE Bayern					
Israel	Technion Haifa					
	ECOVIZ					
Italy	Politecnico di Milano					
	EURAC research					
	Università degli Studi di Palermo, Dip. Ricerche Ener-					
Korea	Jeju National University					
Netherlands	De Beijer RTB B.V.					
Spain	Universidad Miguel Hernández de Elche, Alicante					
Sweden	Mälardalen University					
Switzerland	SPF Institut für Solartechnik					
	Base Consultants					
	COSSECO					
	<u> </u>					

In **bold letters**, entities present at the 1st Task Preparation meeting in Paris in March 2013. Other entities showing interest to the Task but not able to attend the Paris meeting.

In red letters, entities present at the 2nd Task Definition meeting in Paris in October 2013

In the following tables the recent status of participation of all participants (countries) and partners (institutions, companies) is documented including a short description of their main activities within the Task.

<u>First meeting</u>: the cells marked in orange show a major interest and the ones in pink show some interest in participating

Second meeting: the cells in grey are for activity participation and black activity leadership

	Subtask A: Components, Systems & Quality							
	A1-Reference	A2-New generation		A4-System	A5-LCA and			
	system	system configurations	A3-Storage	integration	comparisons			
2IDEA/FREECOLD								
ATISYS CONCEPT								
LGP2ES								
CYTHELIA								
EDF R&D								
ECOVIZ								
FRAUNHOFER ISE								
Fraunhofer UMSICHT								
AIT (PV experts)								
ILK DRESDEN								
CNAM								
Mines de Paris								
POLIMI								
UIBK								
RTB								
SPF								
TECSOL								
UNI RENNES								
ZAE								
ZAFHNET								
IIFIIR								
AEE Intec								
Viessmann								
Base Consultants								
EURAC								
Universidad MHE Alicante								
University of Palermo								
Shanghai University								

	Subtask B: Control, Simulation & Design						
	B1 – Reference conditions	B2 – Grid access and Load management	B3-Models & valid.	B4-Control strategy analysis & optimization	B5-Systems intercomparison		
2IDEA/FREECOLD							
ATISYS CONCEPT							
CNAM							
CYTHELIA							
EDF R&D							
AIT							
FRAUNHOFER ISE							
COSSECO							
ILK DRESDEN							
LBL							
Mines de Paris							
POLIMI							
RTB							
SPF							
TECSOL							
UNI RENNES							
ZAE							
ZAFHNET							
AEE Intec							
Jeju National University							
UIBK							
EURAC							
Viessmann							
CSIRO							
GES consulting							

	Subtask C: Testing & demo projects						
	C1-Monitor. Proce-	C2-System selection		C4-Best practices			
	dure & select. Criteria	for field tests	analysis	on monitoring	C5-Testing method initiat.		
COSSECO							
ATISYS CONCEPT							
LGP2ES							
CYTHELIA							
EDF R&D							
FRAUNHOFER ISE							
Fraunhofer UMSICHT							
AIT							
ILK DRESDEN							
Mines de Paris							
POLIMI							
RTB							
SPF							
TECSOL							
UNI RENNES							
ZAE							
ZAFHNET							
AEE Intec							
Viessmann							
Mälardalen University							
UIBK							
Green Chiller							
Universidad MHE							
Alicante							
UNIPA							

	Subtask D: Dissemination & market deployment						
	D1-Website	D2-Handbook & simplified brochure	D3-Newsletters, workshops & conf.	D4-Roadmapping & lobby			
2IDEA/FREECOLD							
ATISYS CONCEPT							
LGP2ES							
CYTHELIA							
EDF R&D							
ECOVIZ							
FRAUNHOFER ISE							
Fraunhofer UMSICHT							
GREEN CHILLER							
ILK DRESDEN							
LBL							
Mines de Paris							
POLIMI							
RTB							
UIBK							
SPF							
TECSOL							
AIT							
ZAE							
CSIRO							
IIFIIR							
COSSECO							
EURAC							
Shanghai University							